

# IM18-08NNS-ZUK

**IM Standard** 

**INDUCTIVE PROXIMITY SENSORS** 





### Ordering information

Туре	Part no.
IM18-08NNS-ZUK	1017443

Other models and accessories → www.sick.com/IM\_Standard

Illustration may differ



#### Detailed technical data

#### **Features**

Housing	Metric
nousing	Wethic
Housing	Short-body
Thread size	M18 x 1
Diameter	Ø 18 mm
Sensing range S <sub>n</sub>	8 mm
Installation type	Non-flush
Switching frequency	1,000 Hz
Connection type	Cable, 3-wire, 2 m
Switching output	NPN
Output function	NO
Electrical wiring	DC 3-wire
Enclosure rating	IP67 <sup>1)</sup>

<sup>&</sup>lt;sup>1)</sup> According to EN 60529.

#### Mechanics/electronics

Supply voltage	10 V DC 30 V DC
Ripple	≤ 10 %
Voltage drop	$\leq$ 1.5 V $^{1)}$
Time delay before availability	≤ 10 ms
Hysteresis	1 % 10 %
Reproducibility	≤ 2 % <sup>2) 3)</sup>
Temperature drift (of S <sub>r</sub> )	± 10 %
EMC	According to EN 60947-5-2

<sup>1)</sup> At 1 may

 $<sup>^{\</sup>rm 2)}$  Supply voltage  $\rm U_B$  and constant ambient temperature Ta.

<sup>&</sup>lt;sup>3)</sup> Of Sr.

Continuous current I <sub>a</sub>	≤ 300 mA
Cable material	PUR/PVC
Conductor size	0.25 mm <sup>2</sup>
Wire-break protection	<b>√</b>
Short-circuit protection	<b>√</b>
Power-up pulse protection	✓
Shock and vibration resistance	30 g, 11 ms / 10 55 Hz, 1 mm
Ambient operating temperature	-25 °C +75 °C
Housing material	Brass, Nickel-plated brass
Sensing face material	Plastic
Housing length	40 mm
Thread length	30 mm
Tightening torque, max.	25 Nm

 $<sup>^{1)}</sup>$  At  $I_a$  max.

#### Installation note

Remark	Associated graphic see "Installation"
Α	18 mm
В	36 mm
c	18 mm
D	24 mm
E	16 mm
F	64 mm

#### Classifications

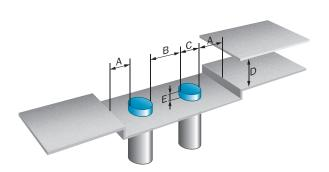
ECLASS 5.0	27270101
ECLASS 5.1.4	27270101
ECLASS 6.0	27270101
ECLASS 6.2	27270101
ECLASS 7.0	27270101
ECLASS 8.0	27270101
ECLASS 8.1	27270101
ECLASS 9.0	27270101
ECLASS 10.0	27270101
ECLASS 11.0	27270101
ECLASS 12.0	27274001
ETIM 5.0	EC002714
ETIM 6.0	EC002714
ETIM 7.0	EC002714
ETIM 8.0	EC002714
UNSPSC 16.0901	39122230

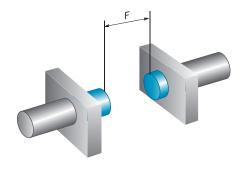
 $<sup>^{2)}</sup>$  Supply voltage  $\mbox{U}_{\mbox{\footnotesize{B}}}$  and constant ambient temperature Ta.

<sup>3)</sup> Of Sr.

#### Installation note

Non-flush installation



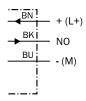


#### Connection type

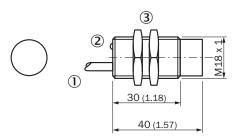


#### Connection diagram

Cd-001



#### Dimensional drawing (Dimensions in mm (inch))



- ① Connection
- ② Display LED
- 3 Fastening nuts (2x); width across 24, metal

#### Recommended accessories

Other models and accessories → www.sick.com/IM\_Standard

	Brief description	Туре	Part no.	
Mounting brackets and plates				
	Mounting plate for M18 sensors, steel, zinc coated, without mounting hardware	BEF-WG-M18	5321870	
40	Mounting bracket for M18 sensors, steel, zinc coated, without mounting hardware	BEF-WN-M18	5308446	
Terminal and alignment brackets				
	Clamping block for round sensors M18, without fixed stop, plastic (PA12), glass-fiber reinforced, mounting hardware included $\frac{1}{2} \frac{1}{2} \frac{1}{2}$	BEF-KH-M18	2051481	

## SICK AT A GLANCE

SICK is one of the leading manufacturers of intelligent sensors and sensor solutions for industrial applications. A unique range of products and services creates the perfect basis for controlling processes securely and efficiently, protecting individuals from accidents and preventing damage to the environment.

We have extensive experience in a wide range of industries and understand their processes and requirements. With intelligent sensors, we can deliver exactly what our customers need. In application centers in Europe, Asia and North America, system solutions are tested and optimized in accordance with customer specifications. All this makes us a reliable supplier and development partner.

Comprehensive services complete our offering: SICK LifeTime Services provide support throughout the machine life cycle and ensure safety and productivity.

For us, that is "Sensor Intelligence."

## **WORLDWIDE PRESENCE:**

Contacts and other locations -www.sick.com

