



V2D642P-2MCXXA6

InspectorP64x

2D MACHINE VISION





Ordering information

Туре	Part no.
V2D642P-2MCXXA6	1082302

Other models and accessories → www.sick.com/InspectorP64x



Detailed technical data

Features

Task	Detecting - Standard objects Measuring - Dimension, contour and volume Measuring - Number Identifying - 2D code Identifying - OCR Identifying - Pattern Identifying - Classifying Identifying - Sorting Determining position - 2D position determination
Technology	2D snapshot
Product category	Programmable
SensorApp	Nova InspectorP
License included	Quality Inspection License Optional upgrade with the Intelligent Inspection Upgrade License, which enables productive use of the complete toolset.
Sensor	CMOS matrix sensor, grayscale values
Shutter technology	Global-Shutter
Optical focus	Adjustable focus
Illumination	To be ordered separately as accessories
Alignment aid	Laser, Red, 630 nm 680 nm
Laser class	1, complies with 21 CFR 1040.10 except for the conformance according to "Laser Notice No. 50" from June 24, 2007 (IEC 60825-1:2014, EN 60825-1:2014)
Spectral range	Approx. 400 nm 900 nm
Lens	C-mount
Optical format	2/3"
Note	To be ordered separately as accessories

Mechanics/electronics

Connection type	1 x M12, 17-pin male connector (serial, I/Os, voltage supply) 1 x M8, 4-pin female connector (USB, not used) 2 x M12, 8-pin female connector (Gigabit Ethernet, only one connection used)
Supply voltage	24 V DC, ± 20 %
Power consumption	Typ. 20 W, ± 20 %
Enclosure rating	IP65 (EN 60529 (1991-10), EN 60529/A2 (2002-02))
Protection class	III
Housing material	Aluminum die cast
Window material	Glass
Weight	635 g
Dimensions (L x W x H)	142 mm x 90 mm x 46 mm ¹⁾

 $^{^{1)}\ \}mbox{Housing}$ only, without lens and optics protection hood.

Performance

Sensor resolution	1,600 px x 1,088 px (1.7 Mpixel)
Scan/frame rate	40 Hz

Interfaces

Serial		√ , RS-232, RS-422
	Data transmission rate	300 Baud 115.2 kBaud
Ethernet		√ , TCP/IP
	Function	FTP, HTTP
	Data transmission rate	10/100/1,000 Mbit/s
CAN		✓
	Function	SICK CAN sensor network (CAN controller/CAN device)
EtherNet/IP™		√
	Data transmission rate	10/100/1,000 Mbit/s
PROFINET		✓
	Function	PROFINET Single Port, PROFINET Dual Port (optional via external connection module CDF600-2)
	Data transmission rate	10/100 MBit/s
Operator interfaces		Web server
Configuration software	е	SICK AppStudio
Data storage and retri	eval	Image and data logging via microSD memory card and external FTP
Inputs/outputs		2 opto-decoupled inputs, 4 inputs/outputs, configurable
Output current		≤ 100 mA
Maximum encoder fre	quency	1 kHz
External illumination		Via digital output (max. 24 V trigger)
Control elements		2 buttons
Optical indicators		21 LEDs (10 x status display, 10 x LED bar graph, 1 green feedback spot)
Acoustic indicators		Beeper

Ambient data

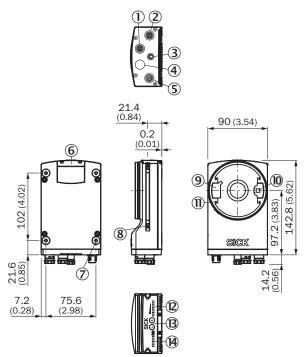
Shock load	EN 60068-2-27:2009-05
Vibration load	EN 60068-2-6:2008-02
Ambient operating temperature	0 °C +50 °C ¹⁾
Storage temperature	-20 °C +70 °C ¹⁾

 $^{^{1)}}$ Permissible relative air humidity: 0 % ... 90 % (non-condensing).

Classifications

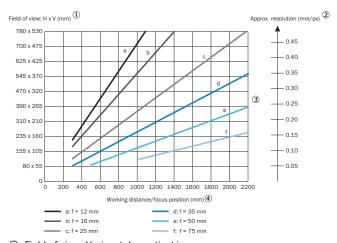
ECLASS 5.0	27310205
ECLASS 5.1.4	27310205
ECLASS 6.0	27310205
ECLASS 6.2	27310205
ECLASS 7.0	27310205
ECLASS 8.0	27310205
ECLASS 8.1	27310205
ECLASS 9.0	27310205
ECLASS 10.0	27310205
ECLASS 11.0	27310205
ECLASS 12.0	27310205
ETIM 5.0	EC001820
ETIM 6.0	EC001820
ETIM 7.0	EC001820
ETIM 8.0	EC001820
UNSPSC 16.0901	43211731

Dimensional drawing (Dimensions in mm (inch))



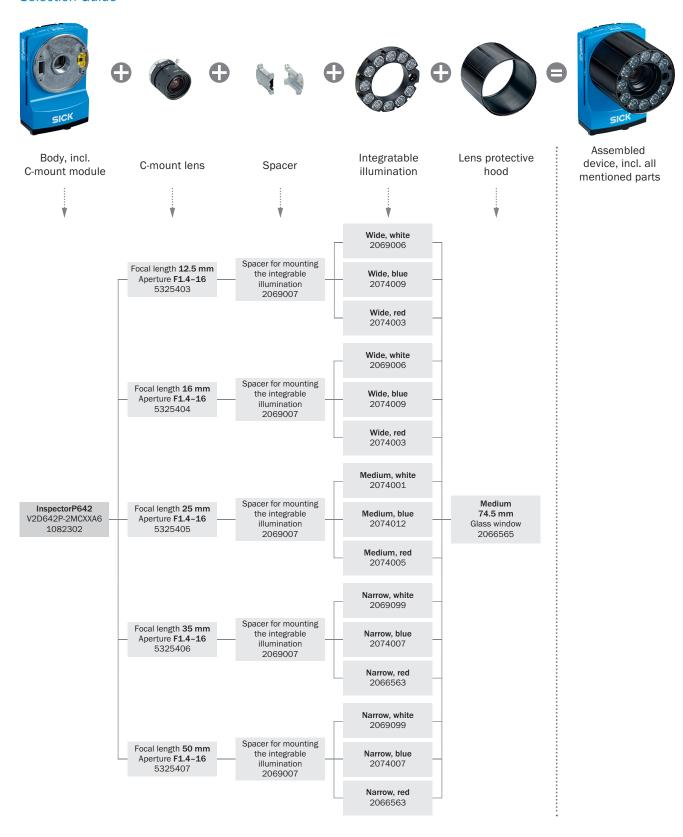
- ① "Ethernet" P1 connection
- ② P3 connection "Ethernet"
- ③ X2 "USB" connection or "trigger external lighting", depending on type
- $\textcircled{4} \;\; \text{P2} \; \text{connection "CAN OUT", depending on type}$
- ⑤ X1 "Power/Serial Data/CAN/I/O" connection or "CAN IN", depending on type
- **(6)** Cover for the microSD memory card
- 7 M5 blind tapped holes, 5 mm deep (4 x), for mounting the sensor
- ® Sliding nut M5, 5.5 mm deep (2 x), for mounting (as alternative)
- Plug connector for connecting the integrated lighting
- ① Laser alignment aid exit
- 1 2.5 mm blind tapped holes (4 x) for mounting the spacers for the integrable illumination
- ② Bar graph display
- Function button (2 x)
- (4) LED for status display (2 levels), 10 x

Field of view



- ① Field of view: Horizontal x vertical in mm
- ② Approximate resolution in mm/px
- 3 Lens focal length
- Working distance/Focus position in mm

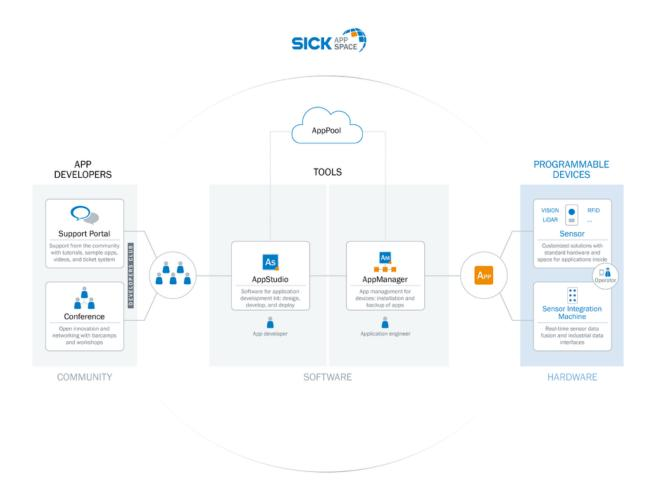
Selection Guide



2D MACHINE VISION

Overview

SICK AppSpace



Recommended accessories

Other models and accessories → www.sick.com/InspectorP64x

	Brief description	Туре	Part no.	
Lenses and ad	Lenses and accessories			
	C-mount 1/1.8", focal length 25 mm, aperture 1.4 – 16, 35 mm (Without C-mount thread)	C-mount lens	5325405	
	Optics protection hood, enclosure rating IP 65, length: 74.5 mm, glass window	Protective cover for optics	2066565	
	Spacer for mounting the integrable illumination, length: 51.3 mm	Spacer	2069007	

	Brief description	Туре	Part no.
Illuminations			
	Integratable lighting, lighting color white, medium, suitable for lenses with a focal length of 25 mm	VI83I-WH1441M0	2074001
Mounting brad	ckets and plates		
III Good	Mounting bracket kit comprising mounting bracket, cooling plate and screws, including angle indicator for adjusting the tilt angle	Mounting bracket kit	2069171
Other mounting	ng accessories		
	Sliding nut, M5, short	Sliding nut	5324896
Plug connecto	ors and cables		
88	 Connection type head A: Male connector, M12, 8-pin, straight, X-coded Connection type head B: Male connector, RJ45, 8-pin, straight Signal type: Ethernet, Gigabit Ethernet Cable: 2 m, 8-wire, PUR, halogen-free Description: Ethernet, Gigabit Ethernet, shielded Application: Zones with oils and lubricants 	YM2X18- 020EG1MRJA8	2106258
Others			
	 Connection type head A: Female connector, M12, 17-pin, straight, A-coded Connection type head B: Male connector, M12, 17-pin, straight, A-coded Signal type: Power, serial, CAN, digital I/Os Cable: 3 m, 17-wire Description: Power, serial, CAN, digital I/Os, suitable for 2 A, shielded, to connection module CDB650 Application: Drag chain operation 	YM2A8D- 030XXXF2A8D	6051194
Modules			
	 Sub product family: CDB650 Supported products: Lector[®] series, CLV62x - CLV64x (depending on type), CLV69x, RFID read/write device, InspectorP series Brief description: Connection device basic for connecting one sensor with 2 A fuse, 5 cable glands and RS-232 interface to sensor via M12, 17-pin female connector, all outputs available on screw/spring-loaded terminals. 	CDB650-204	1064114

Recommended services

Additional services → www.sick.com/InspectorP64x

	Туре	Part no.
Extended warranty		
 Product area: Identification solutions, machine vision, Detection and ranging solutions, safety camera sensors, Safety laser scanners, Safety radar sensors Range of services: The services correspond to the scope of the statutory manufacturer warranty (SICK general terms of delivery). Duration: Five-year warranty from delivery date. 	Extended warranty for a total of five years from delivery date	1680671

SICK AT A GLANCE

SICK is one of the leading manufacturers of intelligent sensors and sensor solutions for industrial applications. A unique range of products and services creates the perfect basis for controlling processes securely and efficiently, protecting individuals from accidents and preventing damage to the environment.

We have extensive experience in a wide range of industries and understand their processes and requirements. With intelligent sensors, we can deliver exactly what our customers need. In application centers in Europe, Asia and North America, system solutions are tested and optimized in accordance with customer specifications. All this makes us a reliable supplier and development partner.

Comprehensive services complete our offering: SICK LifeTime Services provide support throughout the machine life cycle and ensure safety and productivity.

For us, that is "Sensor Intelligence."

WORLDWIDE PRESENCE:

Contacts and other locations -www.sick.com

