

# TR4-SAU03PB

TR4 Direct

**NON-CONTACT SAFETY SWITCHES** 





## Ordering information

Туре	Part no.
TR4-SAU03PB	6070790

Other models and accessories → www.sick.com/TR4\_Direct



#### Detailed technical data

#### **Features**

System part	Sensor with actuator
Sensor principle	RFID
Number of safe outputs	2
Safe switch on distance S <sub>ao</sub>	15 mm
Safe switch off distance S <sub>ar</sub>	25 mm
Active sensor surfaces	2
Actuation directions	5
Coding	Uniquely coded

## Safety-related parameters

Safety integrity level	SIL 3 (IEC 61508)
Category	Category 4 (EN ISO 13849)
Performance level	PL e (EN ISO 13849)
$\mbox{PFH}_{\mbox{\scriptsize D}}$ (mean probability of a dangerous failure per hour)	6.03 * 10 <sup>-10</sup>
T <sub>M</sub> (mission time)	20 years (EN ISO 13849)
Туре	Type 4 (EN ISO 14119)
Actuator coding level	High coding level (EN ISO 14119)
Classification in compliance with IEC/ EN 60947-5-3	PDF-M
Safe state in the event of a fault	At least one safety-related semiconductor output (OSSD) is in the OFF state.

## **Functions**

Safe series connections	In control cabinet (with diagnostics)

#### Interfaces

Connection type	Cable
Length of cable	3 m

<sup>1)</sup> Detection time for external faults (e.g., short-circuit or cross-circuit of output signal switching devices). Follow the detailed information in the operating instructions.

Long connecting cable	≤ 200 m
Cable diameter	6.5 mm
Conductor cross section	0.25 mm <sup>2</sup>
Bend radius (with fixed installation)	> 7 x cable diameter
Bend radius (with moving cable)	> 14 x cable diameter
Cable material	PVC
Conductor material	Copper
IO-Link Safety	
OFDT	≤ 100 ms <sup>1)</sup>
Display elements	LEDs
Status display	✓

<sup>1)</sup> Detection time for external faults (e.g., short-circuit or cross-circuit of output signal switching devices). Follow the detailed information in the operating instructions.

#### Electrical data

Protection class	III (EN 50178)
Classification according to cULus	Class 2
Supply voltage V <sub>s</sub>	24 V DC (20.4 V DC 26.4 V DC)
Power consumption	≤ 50 mA
Type of output	Self-monitoring semiconductor outputs (OSSDs)
Output current	≤ 200 mA
Response time	45 ms <sup>1)</sup>
Release time	360 ms <sup>2)</sup>
Risk time	≤ 100 ms <sup>3)</sup>
Switch-on time	2 s <sup>4)</sup>
Electrical life	10 x 10 <sup>6</sup> switching cycles

<sup>1)</sup> In a safe series connection, each downstream safety switch increases the system response time. More response times can be found in the operating instructions.

#### Mechanical data

Design	Cylindrical
Housing diameter (sensor/actuator)	M18 / M18
Weight	218 g
Housing material	Valox® DR48

#### Ambient data

Enclosure rating	IP67 (IEC 60529) IP69K (ISO 20653)
Ambient operating temperature	-25 °C +70 °C
Vibration resistance	10 Hz 55 Hz, 3.5 mm (IEC 60068-2-6)
Shock resistance	30 g, 11 ms (EN 60068-2-27)

#### Classifications

ECLASS 5.0	27272403
------------	----------

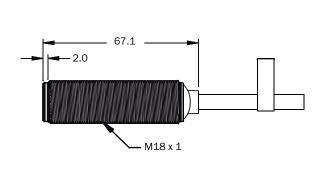
 $<sup>^{2)}</sup>$  Response time on approach to the enable zone.

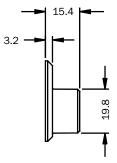
<sup>3)</sup> Detection time for external faults (e.g., short-circuit or cross-circuit of output signal switching devices). Follow the detailed information in the operating instructions.

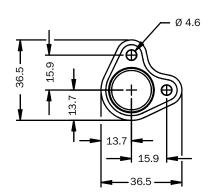
 $<sup>^{\</sup>rm 4)}$  After application of the supply voltage to the safety switch.

ECLASS 5.1.4	27272403
ECLASS 6.0	27272403
ECLASS 6.2	27272403
ECLASS 7.0	27272403
ECLASS 8.0	27272403
ECLASS 8.1	27272403
ECLASS 9.0	27272403
ECLASS 10.0	27272403
ECLASS 11.0	27272403
ECLASS 12.0	27274601
ETIM 5.0	EC001829
ETIM 6.0	EC001829
ETIM 7.0	EC001829
ETIM 8.0	EC001829
UNSPSC 16.0901	39122205

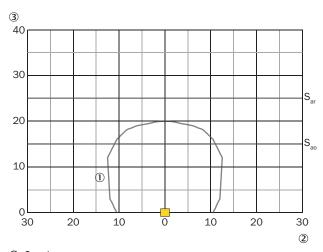
## Dimensional drawing (Dimensions in mm (inch))





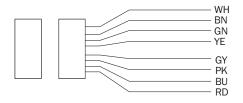


## Response range



- ① Sensing range
- ② Side deviation in mm
- 3 Distance to sensor surface

#### **Pinouts**



White	Aux output (not safe)
Brown	Voltage supply 24 V DC
Green	Not connected
Yellow	Enable input for channel B
Grey	Safety output A
Pink	Safety output B
Blue	Voltage supply 0 V DC
Red	Enable input for channel A

## Recommended accessories

Other models and accessories → www.sick.com/TR4\_Direct

	Brief description	Туре	Part no.		
Mounting brackets and plates					
40	Mounting bracket for M18 sensors, steel, zinc coated, without mounting hardware	BEF-WN-M18	5308446		

## TR4-SAU03PB | TR4 Direct

NON-CONTACT SAFETY SWITCHES

	Brief description	Туре	Part no.	
Terminal and alignment brackets				
	Clamping block for round sensors M18, without fixed stop, plastic (PA12), glass-fiber reinforced, mounting hardware included	BEF-KH-M18	2051481	

## SICK AT A GLANCE

SICK is one of the leading manufacturers of intelligent sensors and sensor solutions for industrial applications. A unique range of products and services creates the perfect basis for controlling processes securely and efficiently, protecting individuals from accidents and preventing damage to the environment.

We have extensive experience in a wide range of industries and understand their processes and requirements. With intelligent sensors, we can deliver exactly what our customers need. In application centers in Europe, Asia and North America, system solutions are tested and optimized in accordance with customer specifications. All this makes us a reliable supplier and development partner.

Comprehensive services complete our offering: SICK LifeTime Services provide support throughout the machine life cycle and ensure safety and productivity.

For us, that is "Sensor Intelligence."

## **WORLDWIDE PRESENCE:**

Contacts and other locations -www.sick.com

